

1001 NW 111 Avenue • Miami, Florida 33172 Phone: 305.470.5757 • Fax: 305.470.5832



95 Express Monthly Operations Report – April 2016

General

In total, the 95 Express Lanes:

- ✓ Serviced 1,894,346 vehicle trips in April 2016 (approximately 7.62 million trips in 2016 to date), bringing the total since opening (December 5, 2008) to approximately 138.5 million trips.
- ✓ Had estimated monthly toll revenue of \$3.08 million in April 2016 (approximately \$12.0 million in 2016 to date), bringing the total revenue since opening to date to approximately \$136.5 million.
- ✓ Increased to a total of 9,408 registered vehicles, resulting in 72,117 toll exempt trips.

\$	\$1.9	89),34 \$10.			913,7 34,7 \$1,681	28	7			
	.00 - \$ \$1.9),348 \$10.			\$1,681		'			
	.00 - \$	\$10.			<u> </u>	,987	7			
	.00 - \$	\$10.			<u> </u>	,987	· · · · · · · · · · · · · · · · · · ·			
\$0.	\$1.9		50	¢n						
\$0.	\$1.9		50	¢Ω						
		12	\$0.00 - \$10.50				\$0.00 - \$10.50			
		\$1.93			\$2.67					
	\$3.32			\$7.39						
\$0.76			\$0.60							
\$1.45			\$1.48							
\$3.75				\$6.00						
EL		LL		EL		LL				
35,551		104,831		32,746		104,334				
9,648		1	16,742	7,128	8 16,114		6,114			
			1 -		1	Ī				
EL				EL	LL		Δ			
64	_			64			7			
56	40)	16	45	28		17			
						_,				
93.0%				91.0%						
3.7%				5.4%						
3.3%				3.6%						
	35,55 9,648 EL 64 56	\$1.4 \$3.7 EL 35,551 9,648 EL LL 64 57 56 40 99.3 93.0 3.7 3.3	\$1.45 \$3.75 EL 35,551 1 9,648 2 EL 64 57 56 40 99.3% 93.0% 3.7% 3.3%	\$1.45 \$3.75 EL LL 35,551 104,831 9,648 16,742 EL LL \(\Delta \) 64 57 7 56 40 16 99.3% 93.0% 3.7% 3.3%	\$1.45 \$3.75 EL LL EL 35,551 104,831 32,74 9,648 16,742 7,128 EL LL \ \ \ \ \ \ \ \ \ \ \ \ \ \ \ \ \	\$1.45 \$1.45	\$1.45 \$1.48 \$3.75 \$6.00 EL LL EL 35,551 104,831 32,746 10 9,648 16,742 7,128 1 EL LL \(\Delta \) EL LL 64 57 56 40 16 45 28 \(\) 99.3% 95.4% 93.0% 91.0% 5.4%			

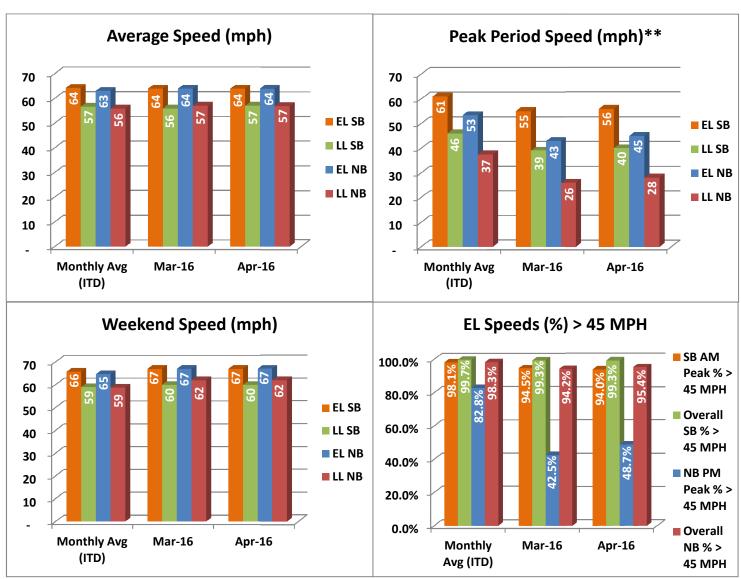


1001 NW 111 Avenue • Miami, Florida 33172 Phone: 305.470.5757 • Fax: 305.470.5832



Operations/Traffic Statistics - Speed Data

** Peak Period is defined as 6-9 AM (southbound) and 4-7 PM (northbound).



NOTE: ITD = Inception to Date; EL = Express Lanes; LL = Local Lanes

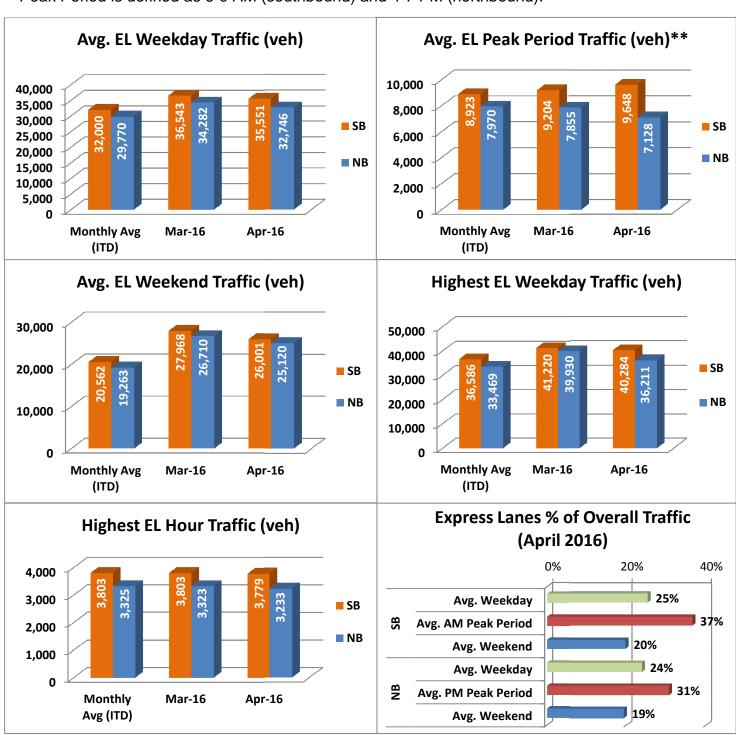


1001 NW 111 Avenue • Miami, Florida 33172 Phone: 305.470.5757 • Fax: 305.470.5832



Operations/Traffic Statistics - Volume Data

** Peak Period is defined as 6-9 AM (southbound) and 4-7 PM (northbound).

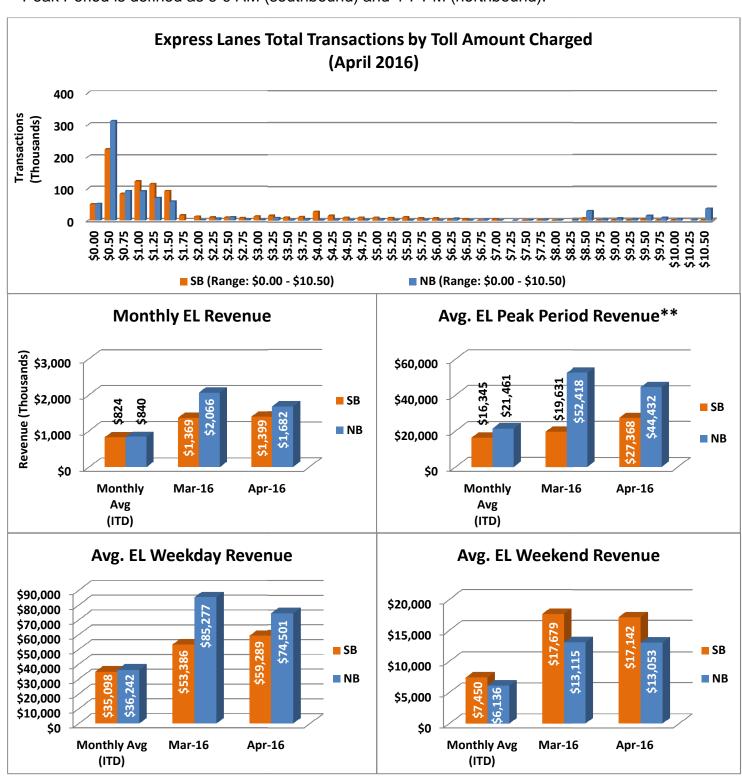


1001 NW 111 Avenue • Miami, Florida 33172 Phone: 305.470.5757 • Fax: 305.470.5832



Revenue/Tolls Statistics

** Peak Period is defined as 6-9 AM (southbound) and 4-7 PM (northbound).



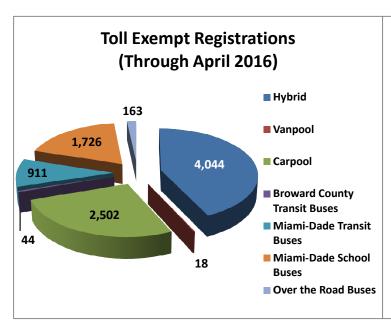
NOTE: ITD = Inception to Date

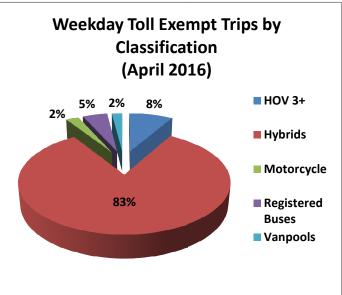
1001 NW 111 Avenue • Miami, Florida 33172 Phone: 305.470.5757 • Fax: 305.470.5832



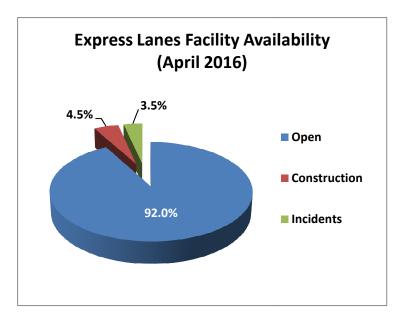
Registrations—Toll Exempt Trips

The total registrations through April 2016 increased to 9,408. The Weekday Toll Exempt Trips for this month are shown by classification below.





Facility Availability



The entire 95 Express lanes (both directions) were open to motorists 92.0% of the time, while closed 4.5% due to 14 planned construction/ maintenance events (each lasting approximately 4 hours, 41 minutes in duration, on average) and 3.5% due to 92 non-recurring events (each lasting approximately 33 minutes in duration, on average).